STUDIO CLASSIC

Studio Classic fits perfectly into functional designed surroundings, and with its slim shape it underlines the appearance of glass interior doors.

Lock Studio Classic

24 – 27

Hinges 28

Sets of levers

29

Frame pivots

35

Strike plates / Profile cylinder

35

Applications

36 – 37

Special hinges

62 – 64

Door rails

65 – 67

Door bolts / Accessories

67 – 68

Mounting of door closers

69 – 70

Finishes and colours

71

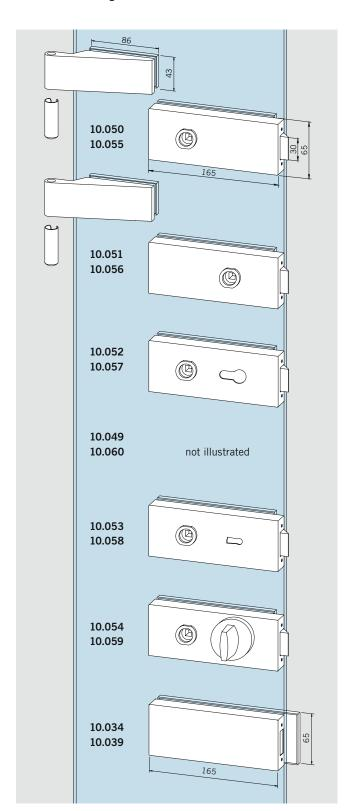


COMPLETE DOORSETS FOR 8 AND 10 MM GLASS THICKNESS, LOCKS WITH FOLLOWER

Locks acc. to DIN 18251, class 3, according to type testing (see page 4-5).

Door weight max. 45 kg, door width max. 1000 mm. Rebate depth 24 mm (for 8 mm glass thickness), 26 mm (for 10 mm glass thickness)

Prepared for all levers without roses with 8 mm square spindles, spindle length for 44 mm lock thickness and 18 mm \varnothing follower, max. 8 mm long.



Lock with 2 hinges, non-locking lock, hinges with sleeves

8 mm glass thickness Art. No. 10.050 10 mm glass thickness Art. No. 10.055

Weight in kg: alumin. 1.580

Lock with 2 hinges, non-locking lock with follower forward, hinges with sleeves

8 mm glass thickness Art. No. 10.051 10 mm glass thickness Art. No. 10.056

Weight in kg: alumin. 1.625

Lock with 2 hinges, lock prepared for Europrofile cylinder, nightlatch function, hinges with sleeves

8 mm glass thickness Art. No. 10.052 10 mm glass thickness Art. No. 10.057 Weight in kg: alumin. 1.565

Lock with 2 hinges, lock prepared for KABA, nightlatch function, hinges with sleeves

8 mm glass thickness Art. No. 10.049 10 mm glass thickness Art. No. 10.060 Weight in kg: alumin. 1.563

Lock with 2 hinges, lever lock, nightlatch function, 2 keys supplied, hinges with sleeves

8 mm glass thickness Art. No. 10.053 10 mm glass thickness Art. No. 10.058 Weight in kg: alumin. 1.630

Lock with 2 hinges, WC-toilet door, hinges with sleeves

8 mm glass thickness Art. No. 10.054 10 mm glass thickness Art. No. 10.059 Weight in kg: alumin. 1.721

Strike box with 2 hinges, for pairs of doors, hinges with sleeves

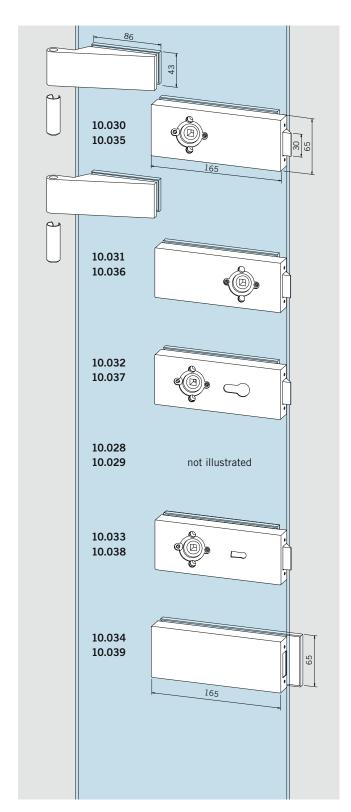
8 mm glass thickness Art. No. 10.034 10 mm glass thickness Art. No. 10.039 Weight in kg: alumin. 1.380

COMPLETE DOORSETS FOR 8 AND 10 MM GLASS THICKNESS, LOCKS FOR LEVERS WITH ROSES

Locks acc. to DIN 18251, class 3, according to type testing (see page 4-5).

Door weight max. 45 kg, door width max. 1000 mm. Rebate depth 24 mm (for 8 mm glass thickness),

26 mm (for 10 mm glass thickness)



Lock with 2 hinges, non-locking lock,

8 mm glass thickness Art. No. 10.030 hinges with sleeves 10 mm glass thickness Art. No. 10.035 Weight in kg: alumin. 1.580

Lock with 2 hinges, non-locking lock for lever forward, hinges with sleeves 8 mm glass thickness Art. No. 10.031 10 mm glass thickness Art. No. 10.036

Weight in kg: alumin. 1.585

Lock with 2 hinges, lock prepared for Europrofile cylinder, nightlatch function, hinges with sleeves

8 mm glass thickness Art. No. 10.032 10 mm glass thickness Art. No. 10.037 Weight in kg: alumin. 1.565

Lock with 2 hinges, lock prepared for KABA, nightlatch function, hinges with sleeves

8 mm glass thickness Art. No. 10.028 10 mm glass thickness Art. No. 10.029 Weight in kg: alumin. 1.563

Lock with 2 hinges, lever lock, nightlatch function, 2 keys supplied, hinges with sleeves

8 mm glass thickness Art. No. 10.033 10 mm glass thickness Art. No. 10.038 Weight in kg: alumin. 1.575

Strike box with 2 hinges, for pairs of doors, hinges with sleeves

8 mm glass thickness Art. No. 10.034 10 mm glass thickness Art. No. 10.039 Weight in kg: alumin. 1.380

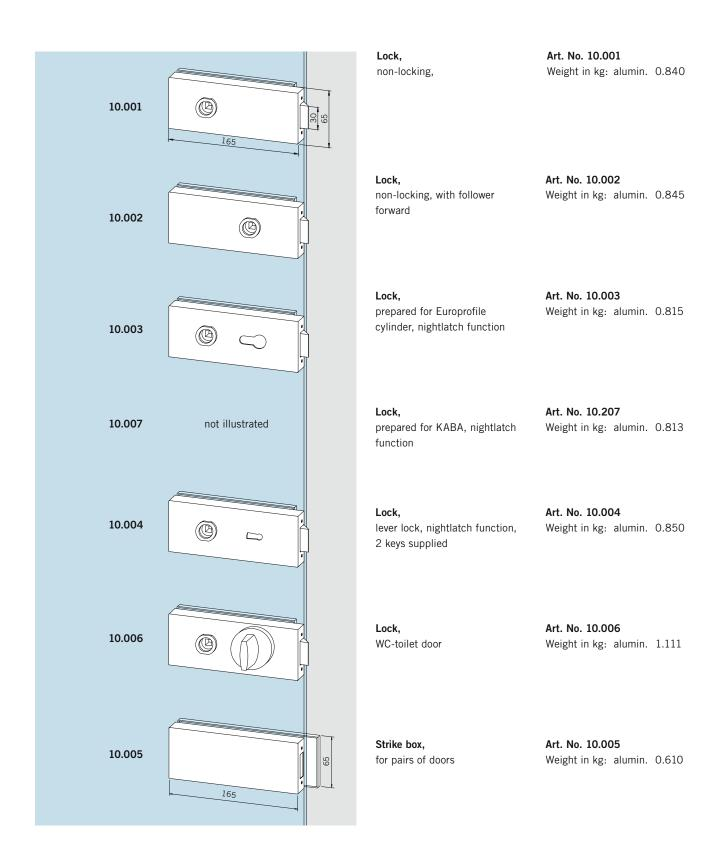
LOCKS WITH FOLLOWER

According to DIN 18251, class 3, according to type testing (see page 4-5)

Locks for 8 mm glass thickness / 24 mm rebate depth, 10 mm glass thickness / 26 mm rebate depth resp.

Prepared for all levers without roses with 8 mm square spindles, spindle length for 44 mm lock thickness and 18 mm \varnothing follower, max. 8 mm long.

Hinges see page 28.

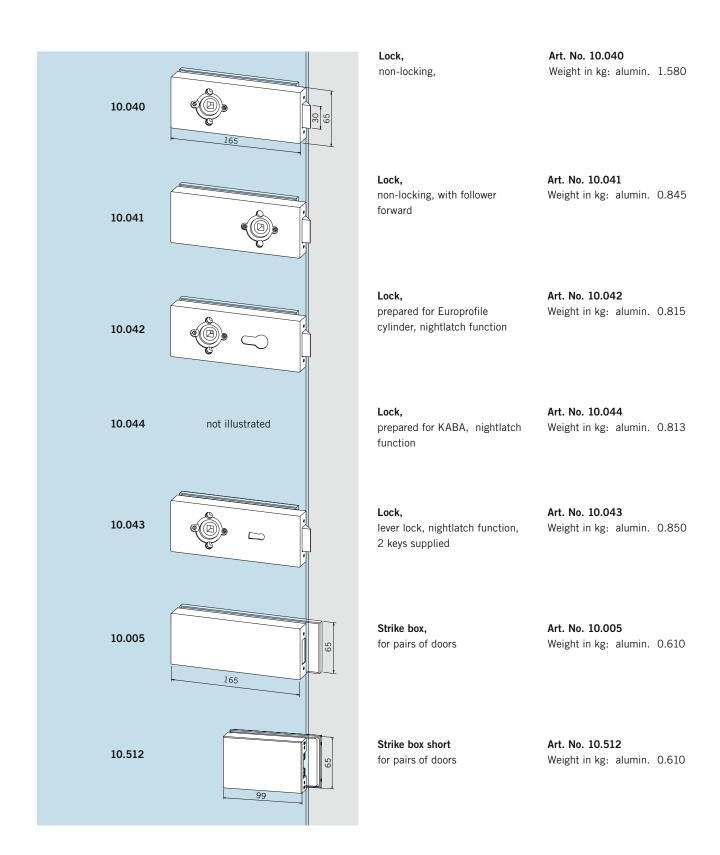


LOCKS FOR LEVERS WITH ROSES

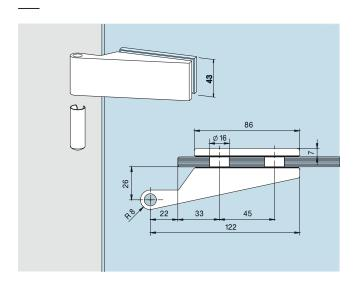
According to DIN 18251, class 3, according to type testing (see page 4-5)

Hinges see page 28.

Locks for 8 mm glass thickness / 24 mm rebate depth, 10 mm glass thickness / 26 mm rebate depth resp.



HINGES FOR 8 MM AND 10 MM GLASS THICKNESS

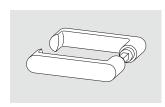


Hinge with frame pivot, complete with sleeve

for 8 mm glass thickness, 24 mm rebate depth Art. No. 10.021 for 10 mm glass thickness, 26 mm rebate depth Art. No. 10.020

Weight in kg: alumin. 0.319

SETS OF LEVERS FOR LOCKS WITH FOLLOWER

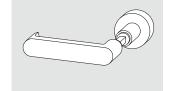


Set of levers,

with flat hand part, extended colour options

Art. No. 10.314

Weight in kg: alumin. 0.290 brass 0.760



Lever and knob set,

lever with flat hand part, fixed knob, for use with nightlatch function locks

Art. No. 10.304

Weight in kg: alumin. 0.270



Set of levers,

with angular hand part Art. No. 10.010

Weight in kg: alumin. 0.392



Lever and knob set,

tubular lever with free turning knob (turning without function)

Art. No. 10.316

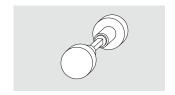
Weight in kg: alumin. 0.335

Lever and knob set,

tubular lever with turning knob

Art. No. 10.317

Weight in kg: alumin. 0.345



Set of knobs, turning knob

Art. No. 10.305

Weight in kg: alumin. 0.255



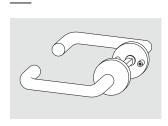
Thumbturn cylinders (WC),

for locks prepared for Europrofile cylinder, thumbturn in aluminium, extended colour options

Art. No. 10.310

Weight in kg: 0.225

SETS OF LEVERS FOR LOCKS PREPARED FOR LEVERS WITH ROSES

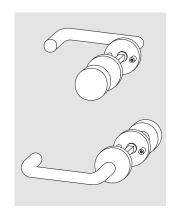


Set of levers,

tubular, with roses

Art. No. 10.307

Weight in kg: alumin. 0.320



Lever and knob set,

tubular lever with fixed knob, with roses

Art. No. 10.318

Weight in kg: alumin. 0.400

Lever and knob set,

tubular lever with knob, with roses

Art. No. 10.319

Weight in kg: alumin. 0.400

Further sets of levers see pages 34, 43, 51.